MarketVector Indexes

MarketVector[™] GI. Uranium and Nuclear Energy Infrastructure Index

The MarketVector[™] Global Uranium and Nuclear Energy Infrastructure Index provides exposure to companies operating in the global uranium and nuclear energy infrastructure sector.



Key Features

Size and Liquidity Requirements

Full MCap of at least 150 mln USD. Three month average-daily-trading volume of at least 1 mln USD at a review and also at the previous two reviews. At least 250,000 shares traded per month over the last six months at a review and also at the previous two reviews.

Pure-Play

Companies have to generate at least 50% of revenues from uranium and nuclear energy infrastructure.

Diversification

Company weightings are capped at 15%.

Review

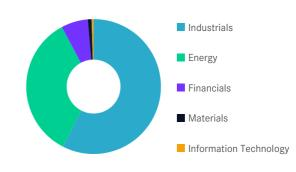
Quarterly.

Index Data

INDEX PARAMETERS		FUNDAMENTALS*		ANNUALISED PERFORMANCE*			
Launch Date	11 Aug 2022	Components	25	Price/Earnings Trailing	14.39	1 Month	4.64%
Туре	Hard Asset	Volatility (250 days)	19.05	Price/Book	2.10	1 Year	58.94%
Currency	USD	Full MCap bn USD	245.12	Price/Sales	1.41	3 Years	-
Base Date	31 Dec 2021	Float MCap bn USD	181.02	Price/Cash Flow	14.27	5 Years	-
Base Value	1,000.00	Correlation* (250 days)	0.29	Dividend Yield	0.81	7 Years	24.13%
		* MSCI ACWI Utilities		* as of 31 Mar 2024		* Total Return Net Index	

Sector Weightings

Sector	Count	Weight
Industrials	11	57.53%
Energy	11	34.67%
Financials	1	6.41%
Materials	1	0.93%
Information Technology	1	0.46%



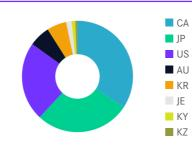
MarketVector[™] GI. Uranium and Nuclear Energy Infrastructure Index

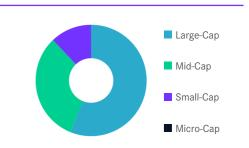
Country and Size Weightings

MarketVector™ Indexes

W

Country	Count	Weight
Canada	7	34.36%
Japan	5	27.55%
United States	5	22.94%
Australia	4	6.16%
South Korea	1	5.70%
Jersey	1	1.59%
Cayman Islands	1	1.08%
Kazakhstan	1	0.62%





Size	Count	Weight
Large-Cap (> 6 bn)	9	56.11%
Mid-Cap (1.5 bn - 6 bn)	7	31.80%
Small-Cap (0.2 bn - 1.5 bn)	9	12.09%
Micro-Cap (0.0 bn - 0.2 bn)	0	0.00%

Index Components

Top Components by Weight	Country	Weight
CAMECO CORP	CA	12.07%
BWX TECHNOLOGIES INC	US	11.73%
IHI CORP	JP	7.33%
NEXGEN ENERGY LTD	CA	7.11%
MITSUBISHI HEAVY INDUSTRIES LTD	JP	6.84%
SPROTT PHYSICAL URANIUM TRUST	CA	6.41%
SAMSUNG C&T CORP	KR	5.70%
JACOBS SOLUTIONS INC	US	5.54%
HITACHI LTD	JP	5.43%
FUJI ELECTRIC (FUJI ELEC HLDGS) ORD	JP	4.36%
ATKINSREALIS GROUP INC	CA	3.81%
JGC HOLDINGS CORP	JP	3.58%
Subtotal		79.93%

Best Performing Components	YTD	1 Day
URANIUM ENERGY CORP	-25.00%	6.43%
DENISON MINES CORP	-12.99%	4.05%
ENCORE ENERGY CORP	-17.05%	3.82%
ENERGY FUELS INC	-36.16%	3.38%
ATKINSREALIS GROUP INC	21.66%	2.80%

Worst Performing Components	YTD	1 Day
SPROTT PHYSICAL URANIUM TRUST	-20.10%	-3.27%
CENTRUS ENERGY CORP	-28.01%	-1.78%
CAMECO CORP	-9.71%	-1.14%
HITACHI LTD	53.57%	-0.88%
IHI CORP	73.37%	-0.88%

Symbols

	Symbol	ISIN	WKN	Sedol	Bloomberg	Reuters	Telekurs
Price Index	MVNUCL	DE000SL0GN84	SL0GN8	BPW6R32	MVNUCL	.MVNUCL	120896435
Total Return Net	MVNUCLTR	DE000SL0GN92	SL0GN9	BPW6RH6	MVNUCLTR	.MVNUCLTR	120896437
Total Return Gross	-	-	-	-	-	-	-

MarketVector Indexes

MarketVector[™] GI. Uranium and Nuclear Energy Infrastructure Index

For further information visit www.marketvector.com

Nothing on this factsheet shall be considered a solicitation to buy or an offer to sell a security, or any other product or service, to any person in any jurisdiction where such offer, solicitation, purchase or sale would be unlawful under the laws of such jurisdiction. Neither MarketVector Indexes GmbH nor any of its licensors makes any warranties or representations, express or implied, to the user with respect to any of the data contained herein. The data is provided for informational purposes only, and the Company shall not be responsible or liable for the accuracy, usefulness or availability of any information transmitted or made available through it. The MarketVectorTM family of indexes (MarketVectorTM, Bluestar[®], MVIS[®]) is protected through various intellectual property rights and unfair competition and misappropriation laws. MVIS[®] is a registered trademark of Van Eck Associates Corporation that has been licensed to MarketVector Indexes GmbH. MarketVectorTM and MarketVector IndexesTM are pending trademarks of Van Eck Associates Corporation. BlueStar[®], BlueStar Indexes[®], BIGI[®] and BIGITech[®] are trademarks of MarketVectorTM hor explicit and product whose performance is linked to the value of a particular MarketVectorTM Index and for all use of the MarketVectorTM name or name of the MarketVectorTM Index in the marketing of the product.