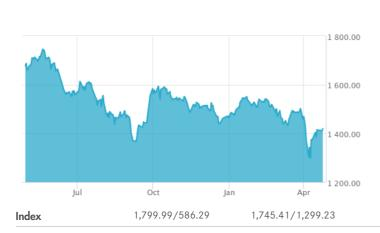


MVIS® Australia Resources (AUD) Index

The MVIS[®] Australia Resouces Index (MVMVR) tracks the performance of the largest and most liquid companies in the natural resources industries incorporated in Australia and listed on the Australia Stock Exchange. This is a modified market cap-weighted index, and it also includes non-local companies incorporated outside Australia which are listed on the ASX that generate at least 50% of their revenue from Australian natural resources, such physical energy commodities, mining, mining services, mining-related transportation, and prodcuers of mining equipment and machinery. MVMVR covers at least 90% of the investable universe and is calculated in Australian Dollars.

Key Features



Size and Liquidity Requirements

Full MCap of at least 150 mln USD. Three month average-daily-trading volume of at least 1 mln USD at a review and also at the previous two reviews. At least 250,000 shares traded per month over the last six months at a review and also at the previous two reviews.

Pure-Play

Companies have to generate at least 50% revenues from the Australian resources sector.

Diversification

Company weightings are capped at 8%.

Review

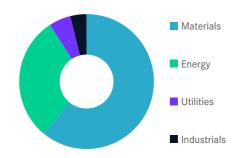
Quarterly.

Index Data

INDEX PARAMETERS			FUNDAMENTALS*		ANNUALISED PERFORMANCE*		
Launch Date	21 Dec 2012	Components	30	Price/Earnings Trailing	21.04	1 Month	-4.58%
Туре	Hard Asset	Volatility (250 days)	18.53	Price/Book	1.49	1 Year	-14.94%
Currency	AUD	Full MCap bn USD	496.56	Price/Sales	1.61	3 Years	-4.37%
Base Date	29 Dec 2006	Float MCap bn USD	350.16	Price/Cash Flow	7.32	5 Years	5.89%
Base Value	1,000.00	Correlation* (250 days)	0.69	Dividend Yield	4.32	7 Years	1.93%
		* MSCI Australia		* as of 28 Feb 2025		* Total Return Net Index	

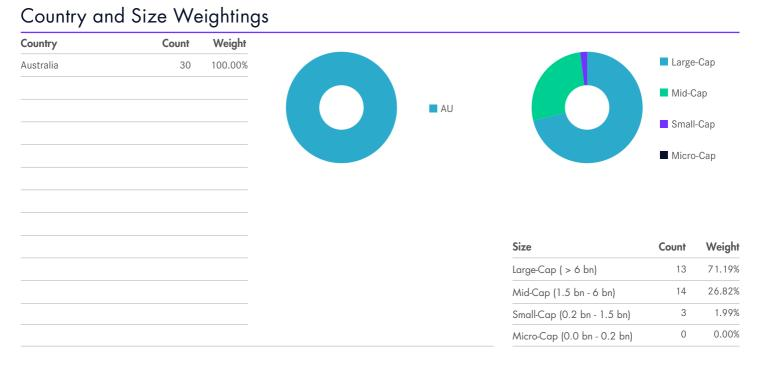
Sector Weightings

Sector	Count	Weight
Materials	19	60.91%
Energy	8	29.94%
Utilities	1	5.23%
Industrials	2	3.91%



MarketVector Indexes

MVIS® Australia Resources (AUD) Index



Index Components

Top Components by Weight	Country	Weight
BHP GROUP LTD	AU	7.74%
WOODSIDE ENERGY GROUP LTD	AU	7.45%
NORTHERN STAR RESOURCES LTD	AU	6.90%
RIO TINTO LTD	AU	6.85%
FORTESCUE LTD	AU	6.39%
SANTOS LTD	AU	5.73%
WASHINGTON H. SOUL PATTINSON	AU	5.46%
EVOLUTION MINING LTD	AU	5.30%
ORIGIN ENERGY LTD	AU	5.23%
ORICA LTD	AU	4.04%
WORLEY LTD	AU	3.61%
SOUTH32 LTD	AU	3.49%
Subtotal		68.19%

Best Performing Components	YTD	1 Day
PALADIN ENERGY LTD	-32.08%	25.01%
LIONTOWN RESOURCES LTD	10.42%	10.15%
SANTOS LTD	-5.46%	6.39%
IGO LTD	-21.87%	5.59%
SANDFIRE RESOURCES LTD	10.33%	4.98%

Worst Performing Components	YTD	1 Day
EVOLUTION MINING LTD	71.93%	-10.66%
REGIS RESOURCES LTD	79.03%	-9.72%
NORTHERN STAR RESOURCES LTD	41.54%	-9.28%
PERSEUS MINING LTD	33.60%	-8.07%
LYNAS RARE EARTHS LTD	32.18%	-7.26%

Symbols

	Symbol	ISIN	WKN	Sedol	Bloomberg	Reuters	Telekurs
Price Index	MVMVR	DE000SLA0BW5	SLAOBW	B805C93	MVMVR	.MVMVR	20329825
Total Return Net	MVMVRTR	DE000SLA0BY1	SLAOBY	B7Y48S0	MVMVRTR	.MVMVRTR	20329828
Total Return Gross	MVMVRTRG	DE000SLA0BZ8	SLAOBZ	B85R346	MVMVRTRG	.MVMVRTRG	20801243



MVIS® Australia Resources (AUD) Index

For further information visit www.marketvector.com

Nothing on this factsheet shall be considered a solicitation to buy or an offer to sell a security, or any other product or service, to any person in any jurisdiction where such offer, solicitation, purchase or sale would be unlawful under the laws of such jurisdiction. Neither MarketVector Indexes GmbH nor any of its licensors makes any warranties or representations, express or implied, to the user with respect to any of the data contained herein. The data is provided for informational purposes only, and the Company shall not be responsible or liable for the accuracy, usefulness or availability of any information transmitted or made available through it. The MarketVectorTM family of indexes (MarketVectorTM, Bluestar[®], MVIS[®]) is protected through various intellectual property rights and unfair competition and misappropriation laws. MVIS[®] is a registered trademark of Van Eck Associates Corporation that has been licensed to MarketVector Indexes GmbH. MarketVectorTM and MarketVector IndexesTM are pending trademarks of Van Eck Associates Corporation. BlueStar[®], BlueStar Indexes[®], BIGI[®] and BIGITech[®] are trademarks of MarketVectorTM hor explicit and product whose performance is linked to the value of a particular MarketVectorTM Index and for all use of the MarketVectorTM name or name of the MarketVectorTM Index in the marketing of the product.