

# MarketVector<sup>™</sup> Investable Global Index

The MarketVector™ Investable Global Equity Index is a broad global index tracking the performance of companies from developed and emerging markets.

#### **Key Features**

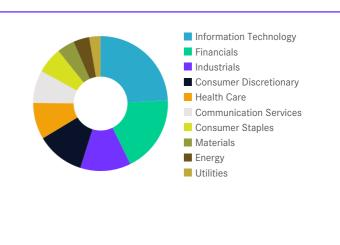


#### Index Data

INDEX PARAM	METERS			FUNDAMENTALS*	ANNUALISED PERFORMA	NCE*
Launch Date	25 Feb 2025	Components	7715	Price/Earnings Trailing	- 1 Month	8.90%
Туре	Global	Volatility (250 days)	14.13	Price/Book	- 1 Year	9.44%
Currency	USD	Full MCap bn USD	105,405.22	Price/Sales	- 3 Years	10.98%
Base Date	31 Dec 2014	Float MCap bn USD	69,803.97	Price/Cash Flow	- 5 Years	12.43%
Base Value 499.43	499.43	Correlation* (250 days)	0.00	Dividend Yield	- 7 Years	7.00%
		*_			* Total Return Net Index	

### Sector Weightings

Count	Weight
1153	23.74%
1020	18.02%
1393	11.87%
878	11.29%
681	8.56%
278	7.66%
474	6.12%
806	4.10%
289	3.77%
301	2.66%
	1153 1020 1393 878 681 278 474 806 289

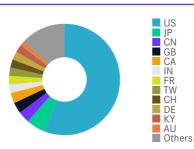


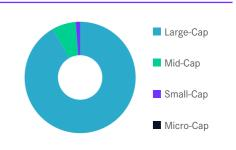


# MarketVector<sup>™</sup> Investable Global Index

## Country and Size Weightings

•					
Country	Count	Weight			
United States	1406	55.85%			
Japan	852	5.58%			
China	1068	3.34%			
United Kingdom	207	3.23%			
Canada	237	2.99%			
India	609	2.54%			
France	72	2.46%			
Taiwan	451	2.44%			
Switzerland	69	2.40%			
Germany	89	2.39%			
Cayman Islands	170	2.29%			
Australia	182	1.55%			
Others	2294	12.89%			





Size	Count	Weight
Large-Cap ( > 6 bn)	2561	91.83%
Mid-Cap (1.5 bn - 6 bn)	3144	6.89%
Small-Cap (0.2 bn - 1.5 bn)	1911	1.27%
Micro-Cap (0.0 bn - 0.2 bn)	99	0.01%

## Index Components

Top Components by Weight	Country	Weight	
MICROSOFT CORP	US	3.64%	
NVIDIA CORP	US	3.59%	
APPLE INC	US	3.47%	
AMAZON.COM INC	US	2.18%	
META PLATFORMS INC-CLASS A	US	1.43%	
TESLA INC	US	1.06%	
ALPHABET INC-CL A	US	1.04%	
TAIWAN SEMICONDUCTOR MANUFAC	TW	1.04%	
BROADCOM INC	US	1.02%	
ALPHABET INC-CL C	US	0.86%	
JPMORGAN CHASE & CO	US	0.81%	
VISA INC-CLASS A SHARES	US	0.68%	
Subtotal		20.83%	

Best Performing Components YTD		
FOOT LOCKER INC	9.83%	85.70%
DIGITALBRIDGE GROUP INC	4.99%	24.40%
UT GROUP CO LTD	23.73%	19.43%
KIRLOSKAR OIL ENGINES LTD	-15.73%	16.75%
BOOT BARN HOLDINGS INC	2.07%	16.66%

Worst Performing Components	YTD	1 Day
BIOHAVEN LTD	-57.64%	-19.53%
HARMONIC DRIVE SYSTEMS INC	1.45%	-17.85%
FISERV INC	-22.53%	-16.19%
HANJIN KAL CORP	75.00%	-15.46%
JMT NETWORK SERVICES PCL	-38.03%	-14.69%

### Symbols

	Symbol	ISIN	WKN	Sedol	Bloomberg	Reuters	Telekurs
Price Index	MVIGE	DE000A4ALDT1	A4ALDT	BR4NHD5	MVIGE	.MVIGE	142487771
Total Return Net	MVIGETR	DE000A4ALDU9	A4ALDU	BR4NHH9	MVIGETR	.MVIGETR	142487777
Total Return Gross	MVIGETRG	DE000A4ALDV7	A4ALDV	BR4NHL3	MVIGETRG	.MVIGETRG	142488094



# MarketVector<sup>™</sup> Investable Global Index

For further information visit www.marketvector.com

Nothing on this factsheet shall be considered a solicitation to buy or an offer to sell a security, or any other product or service, to any person in any jurisdiction where such offer, solicitation, purchase or sale would be unlawful under the laws of such jurisdiction. Neither MarketVector Indexes GmbH nor any of its licensors makes any warranties or representations, express or implied, to the user with respect to any of the data contained herein. The data is provided for informational purposes only, and the Company shall not be responsible or liable for the accuracy, usefulness or availability of any information transmitted or made available through it. The MarketVector<sup>TM</sup> family of indexes (MarketVector<sup>TM</sup>, Bluestar<sup>®</sup>), MVIS<sup>®</sup>) is protected through various intellectual property rights and unfair competition and misappropriation laws. MVIS<sup>®</sup> is a registered trademark of Van Eck Associates Corporation that has been licensed to MarketVector Indexes GmbH. MarketVector<sup>TM</sup> and MarketVector Indexes<sup>TM</sup> are pending trademarks of Van Eck Associates Corporation. BlueStar<sup>®</sup>, BlueStar Indexes<sup>®</sup>, BIGI<sup>®</sup> and BIGITech<sup>®</sup> are trademarks of MarketVector Indexes GmbH. You require a licence to launch any product whose performance is linked to the value of a particular MarketVector<sup>TM</sup> Index and for all use of the MarketVector<sup>TM</sup> name or name of the MarketVector<sup>TM</sup> Index in the marketing of the product.