

MVIS® Global Video Gaming & eSports Index

The MVIS® Global Video Gaming & eSports Index (MVESPO) tracks the performance of the largest and more liquid companies in the global video gaming and eSports industries. This is a modified market cap-weighted index, and only includes companies that generate at least 50% of their revenue from video gaming and/or eSports, such as video games development and related software/hardware, streaming services, and eSports events companies. MVESPO covers at least 90% of the investable universe.

Key Features



Size and Liquidity Requirements

Full MCap of at least 150 mln USD. Three month average-daily-trading volume of at least 1 mln USD at a review and also at the previous two reviews. At least 250,000 shares traded per month over the last six months at a review and also at the previous two reviews.

Pure-Play

Companies have to generate at least 50% revenues from video gaming & eSports.

Diversification

Company weightings are capped at 8%.

Review

Quarterly.

Index Data

INDEX PARAM	METERS		
Launch Date	16 Jul 2018	Components	25
Туре	Sector	Volatility (250 days)	17.71
Currency	USD	Full MCap bn USD	1,022.76
Base Date	31 Dec 2014	Float MCap bn USD	702.98
Base Value	1,000.00	Correlation* (250 days)	0.55
		* SSP Clobal 1200 Saftwara Inde	2.4

S&P Global 1200 Software Index

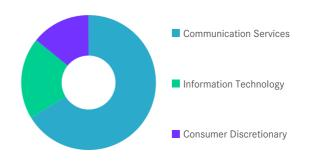
FUNDAMENTALS*	
Price/Earnings Trailing	55.80
Price/Book	3.85
Price/Sales	3.87
Price/Cash Flow	20.88
Dividend Yield	0.75
f 21 M 2021	

ANNUALISED PERFORMANCE*		
1 Month	-5.41%	
1 Year	14.02%	
3 Years	-4.69%	
5 Years	14.16%	
7 Years	20.92%	

^{*} Total Return Net Index

Sector Weightings

Count	Weight
17	66.26%
5	19.57%
3	14.17%
	17

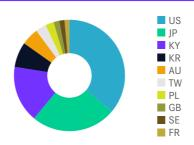


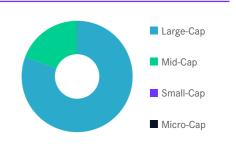


MVIS® Global Video Gaming & eSports Index

Country and Size Weightings

,		<u> </u>		
Country	Count	Weight		
United States	7	36.27%		
Japan	6	24.74%		
Cayman Islands	3	16.47%		
South Korea	3	7.34%		
Australia	1	5.01%		
Taiwan	1	3.13%		
Poland	1	2.42%		
United Kingdom	1	1.68%		
Sweden	1	1.52%		
France	1	1.43%		





Size	Count	Weight
Large-Cap (> 6 bn)	15	80.72%
Mid-Cap (1.5 bn - 6 bn)	10	19.28%
Small-Cap (0.2 bn - 1.5 bn)	0	0.00%
Micro-Cap (0.0 bn - 0.2 bn)	0	0.00%

Index Components

Top Components by Weight	Country	Weight
TENCENT HOLDINGS LTD	KY	8.13%
ADVANCED MICRO DEVICES	US	6.84%
NETEASE INC-ADR	KY	6.76%
ELECTRONIC ARTS INC	US	6.47%
NINTENDO CO LTD	JP	6.27%
ROBLOX CORP	US	5.71%
ARISTOCRAT LEISURE LTD	AU	5.01%
KRAFTON INC	KR	4.94%
CAPCOM CO LTD	JP	4.86%
GAMESTOP CORP	US	4.70%
TAKE-TWO INTERACTIVE SOFTWARE INC	US	4.62%
BANDAI NAMCO HOLDINGS INC	JP	4.46%
Subtotal		68.79%

Best Performing Components	YTD	1 Day	
CD PROJEKT RED	49.22%	4.47%	
ADVANCED MICRO DEVICES	-7.22%	1.86%	
TAKE-TWO INTERACTIVE SOFTWARE INC	-8.49%	1.71%	
MICRO-STAR INTERNATIONAL CO LTD	-21.46%	1.70%	
UBISOFT ENTERTAINMENT	-26.65%	1.47%	

Worst Performing Components	YTD	1 Day
APPLOVIN CORP	87.60%	-3.39%
UNITY SOFTWARE INC	-62.80%	-2.12%
EMBRACER GROUP AB	-16.03%	-1.12%
KRAFTON INC	42.07%	-1.00%
NETEASE INC-ADR	-2.42%	-0.90%

Symbols

	Symbol	ISIN	WKN	Sedol	Bloomberg	Reuters	Telekurs
Price Index	MVESPO	DE000SLA5J17	SLA5J1	BG1G1D8	MVESPO	.MVESPO	42798282
Total Return Net	MVESPOTR	DE000SLA5DJ7	SLA5DJ	BG1G1F0	MVESPOTR	.MVESPOTR	42798289
Total Return Gross	-	-	-	-	-	-	-



MVIS® Global Video Gaming & eSports Index

For further information visit www.marketvector.com

Nothing on this factsheet shall be considered a solicitation to buy or an offer to sell a security, or any other product or service, to any person in any jurisdiction where such offer, solicitation, purchase or sale would be unlawful under the laws of such jurisdiction. Neither MarketVector Indexes GmbH nor any of its licensors makes any warranties or representations, express or implied, to the user with respect to any of the data contained herein. The data is provided for informational purposes only, and the Company shall not be responsible or liable for the accuracy, usefulness or availability of any information transmitted or made available through it. The MarketVectorTM family of indexes (MarketVectorTM, Bluestar[®]), MVIS[®]) is protected through various intellectual property rights and unfair competition and misappropriation laws. MVIS[®] is a registered trademark of Van Eck Associates Corporation that has been licensed to MarketVector Indexes GmbH. MarketVectorTM and MarketVector IndexesTM are pending trademarks of Van Eck Associates Corporation. BlueStar[®], BlueStar Indexes[®], BIGI[®] and BIGITech[®] are trademarks of MarketVector Indexes GmbH. You require a licence to launch any product whose performance is linked to the value of a particular MarketVectorTM Index and for all use of the MarketVectorTM name or name of the MarketVectorTM Index in the marketing of the product.