

MarketVector[™] Bioproduction Tech and Tools ESG Index

The MarketVector[™] Bioproduction Tech and Tools ESG Index tracks the performance of the largest and most liquid global companies involved in the development of technologies, tools, materials, and processes related to the development or manufacture of biopharmaceuticals. This is a modified market cap-weighted index, and includes companies that generate at least 50% of their revenue from bioproduction and the following products and services related to the bioproduction industry: laboratory technologies, contract research, contract manufacturing, and clinical diagnostics. MVBIOP covers at least 98% of the investable universe and adheres to ESG criteria.

Key Features



Size and Liquidity Requirements

Full MCap of at least 150 mln USD. Three month average-daily-trading volume of at least 1 mln USD at a review and also at the previous two reviews. At least 250,000 shares traded per month over the last six months at a review and also at the previous two reviews.

Universe

Companies have to generate at least 50% revenues from products and services related to the bioproduction industry.

Diversification

Company weights are capped at 5%.

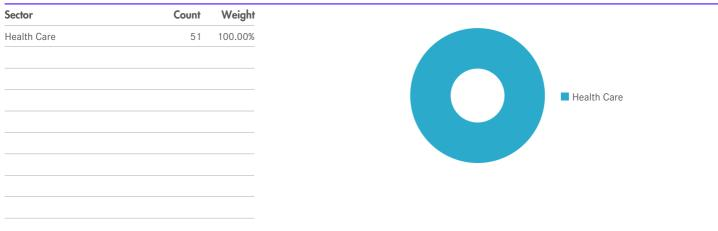
Review

Quarterly.

Index Data

INDEX PARAM	IETERS			FUNDAMENTALS*		ANNUALISED PERFORMA	NCE*
Launch Date	22 May 2023	Components	51	Price/Earnings Trailing	-2,152.07	1 Month	-4.87%
Туре	Sector	Volatility (250 days)	18.81	Price/Book	3.38	1 Year	-4.86%
Currency	EUR	Full MCap bn USD	884.85	Price/Sales	4.15	3 Years	-9.26%
Base Date	31 Dec 2015	Float MCap bn USD	698.89	Price/Cash Flow	23.07	5 Years	6.14%
Base Value	1,000.00	Correlation* (250 days)	0.47	Dividend Yield	0.30	7 Years	11.08%
		* MSCI ACWI Biotechnology		* as of 31 Mar 2024		* Total Return Net Index	

Sector Weightings



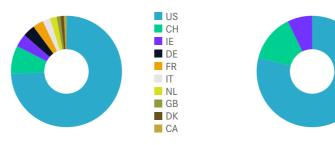
FACTSHEET

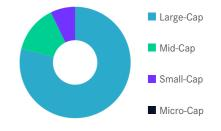


MarketVector[™] Bioproduction Tech and Tools ESG Index

Country and Size Weightings

Country	Count	Weight
United States	36	74.33%
Switzerland	3	8.22%
Ireland	1	3.79%
Germany	3	3.54%
France	2	3.10%
Italy	2	2.20%
Netherlands	1	1.96%
United Kingdom	1	1.10%
Denmark	1	1.05%
Canada	1	0.70%





Size	Count	Weight
Large-Cap (> 6 bn)	29	78.97%
Mid-Cap (1.5 bn - 6 bn)	13	13.83%
Small-Cap (0.2 bn - 1.5 bn)	9	7.20%
Micro-Cap (0.0 bn - 0.2 bn)	0	0.00%

Index Components

Top Components by Weight	Country	Weight	
LONZA GROUP AG	CH	5.59%	
IQVIA HOLDINGS INC	US	5.16%	
THERMO FISHER SCIENTIFIC INC	US	5.05%	
AGILENT TECHNOLOGIES INC	US	4.94%	
DANAHER CORP	US	4.90%	
METTLER-TOLEDO INTL	US	3.91%	
ICON PLC	IE	3.79%	
ILLUMINA INC	US	3.11%	
WEST PHARMACEUTICAL SERVICES INC	US	3.07%	
LABCORP HOLDINGS INC	US	3.07%	
HOLOGIC INC	US	2.70%	
QUEST DIAGNOSTICS INC	US	2.67%	
Subtotal		47.94%	

Best Performing Components	YTD	1 Day
GUARDANT HEALTH INC	12.64%	5.07%
VERACYTE INC	8.76%	2.22%
BIOLIFE SOLUTIONS INC	58.77%	2.18%
MARAVAI LIFESCIENCES HOLDINGS INC	32.82%	1.87%
OXFORD NANOPORE TECHNOLOGIES PLC	-41.47%	1.27%

Worst Performing Components	YTD	1 Day
FORTREA HOLDINGS INC	-42.58%	-20.35%
GRAIL INC	12.52%	-4.89%
CERTARA INC	-31.72%	-4.00%
10X GENOMICS INC	-64.89%	-3.82%
NEOGENOMICS INC	-1.55%	-3.75%

Symbols

	Symbol	ISIN	WKN	Sedol	Bloomberg	Reuters	Telekurs
Price Index	MVBIOP	DE000SL0HER5	SLOHER	BLCW7X2	MVBIOP	.MVBIOP	126997722
Total Return Net	MVBIOPTR	DE000SL0HES3	SLOHES	BLCW7Y3	MVBIOPTR	.MVBIOPTR	126998299
Total Return Gross	-	-	-	-	-	-	-

MarketVector Indexes

MarketVector[™] Bioproduction Tech and Tools ESG Index

For further information visit www.marketvector.com

Nothing on this factsheet shall be considered a solicitation to buy or an offer to sell a security, or any other product or service, to any person in any jurisdiction where such offer, solicitation, purchase or sale would be unlawful under the laws of such jurisdiction. Neither MarketVector Indexes GmbH nor any of its licensors makes any warranties or representations, express or implied, to the user with respect to any of the data contained herein. The data is provided for informational purposes only, and the Company shall not be responsible or liable for the accuracy, usefulness or availability of any information transmitted or made available through it. The MarketVectorTM family of indexes (MarketVectorTM, Bluestar[®], MVIS[®]) is protected through various intellectual property rights and unfair competition and misappropriation laws. MVIS[®] is a registered trademark of Van Eck Associates Corporation that has been licensed to MarketVector Indexes GmbH. MarketVectorTM and MarketVector IndexesTM are pending trademarks of Van Eck Associates Corporation. BlueStar[®], BlueStar Indexes[®], BIGI[®] and BIGITech[®] are trademarks of MarketVectorTM hor explicit and product whose performance is linked to the value of a particular MarketVectorTM Index and for all use of the MarketVectorTM name or name of the MarketVectorTM Index in the marketing of the product.