

MVIS® Australia (AUD) Index

The MVIS® Australia Index (MVAUS) tracks the performance of the largest and most liquid companies incorporated in Australia and listed on the Australian Stock Exchange. This is a modified market cap-weighted index, and it also includes non-local companies incorporated outside Australia which are listed on the ASX that generate at least 50% of their revenue in Australia. MVAUS covers at least 90% of the investable universe and is calculated in Australian Dollars.

Key Features



Size and Liquidity Requirements

Full MCap of at least 150 mln USD. Three month average-daily-trading volume of at least 1 mln USD at a review and also at the previous two reviews. At least 250,000 shares traded per month over the last six months at a review and also at the previous two reviews.

Pure-Play

Index includes non-local companies.

Diversification

Company weightings are capped at 8%.

Review

Quarterly.

Index Data

INDEX PARAM	NETERS		
Launch Date	29 Nov 2013	Components	74
Туре	Country	Volatility (250 days)	13.51
Currency	AUD	Full MCap bn USD	2,114.82
Base Date	31 Dec 2002	Float MCap bn USD	1,586.40
Base Value	1,000.00	Correlation* (250 days)	0.83

^{*} MSCI Australia

FUNDAMENTALS*	
Price/Earnings Trailing	21.88
Price/Book	2.38
Price/Sales	2.09
Price/Cash Flow	11.78
Dividend Yield	3.60
*	

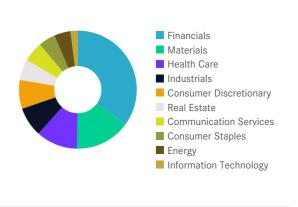
^{*} as of 28 Feb 2025

ANNUALISED PERFORMANCE*		
1 Month	0.45%	
1 Year	3.34%	
3 Years	2.51%	
5 Years	9.24%	
7 Years	5.18%	

^{*} Total Return Net Index

Sector Weightings

Sector	Count	Weight	Count*	Weight*	Difference
Financials	13	34.39%	13	34.39%	-0.00%
Materials	12	14.92%	12	14.92%	-0.00%
Health Care	7	11.25%	7	11.25%	-0.00%
Industrials	11	7.96%	11	7.96%	-0.00%
Consumer Discretionary	4	7.74%	4	7.74%	-0.00%
Real Estate	7	5.59%	7	5.59%	0.00%
Communication Services	4	5.43%	4	5.43%	0.00%
Consumer Staples	4	4.51%	4	4.51%	0.00%
Energy	6	4.43%	6	4.43%	0.00%
Information Technology	3	1.97%	3	1.97%	0.00%

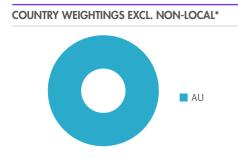


^{*} represent hypothetical values obtained excluding non-local components

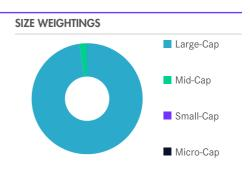


MVIS® Australia (AUD) Index

Country and Size Weightings







Country	Count	Weight
Australia	74	100.00%

Non-Local	Count	Weight
0	74	100.00%
		Non-Local Count 0 74

Size	Count	Weight
Large-Cap (> 6 bn)	65	97.75%
Mid-Cap (1.5 bn - 6 bn)	9	2.25%
Small-Cap (0.2 bn - 1.5 bn)	0	0.00%
Micro-Cap (0.0 bn - 0.2 bn)	0	0.00%

Index Components

Top Components by Weight	Non-Loca	Country	Weight
COMMONWEALTH BANK OF AUSTRAL	-	AU	8.65%
BHP GROUP LTD	-	AU	7.37%
CSL LTD	-	AU	6.71%
WESTPAC BANKING CORP	-	AU	5.85%
NATIONAL AUSTRALIA BANK LTD	-	AU	5.79%
ANZ GROUP HOLDINGS LTD	-	AU	4.73%
WESFARMERS LTD	-	AU	4.66%
MACQUARIE GROUP LTD	-	AU	3.53%
TELSTRA GROUP LTD	-	AU	3.41%
GOODMAN GROUP	-	AU	2.79%
WOOLWORTHS GROUP LTD	-	AU	2.15%
ARISTOCRAT LEISURE LTD	-	AU	2.06%
Subtotal			57.70%

Best Performing Components	YTD	1 Day	
TELIX PHARMACEUTICALS LTD	19.13%	12.82%	
SEEK LTD	-2.90%	6.57%	
SANTOS LTD	-5.46%	6.39%	
WISETECH GLOBAL LTD	-27.70%	5.85%	
MACQUARIE GROUP LTD	-11.08%	5.61%	

Worst Performing Components	YTD	1 Day	
EVOLUTION MINING LTD	71.93%	-10.66%	
NORTHERN STAR RESOURCES LTD	41.54%	-9.28%	
LYNAS RARE EARTHS LTD	32.18%	-7.26%	
COMMONWEALTH BANK OF AUSTRAL	12.19%	-2.21%	
LOTTERY CORP LTD/THE	6.71%	-1.07%	

^{*}Companies incorporated outside of a certain region or country that generate at least 50.00% of their revenues (or, where applicable, have at least 50.00% of their assets) in that region or country.



MVIS® Australia (AUD) Index

Symbols

	Symbol	ISIN	WKN	Sedol	Bloomberg	Reuters	Telekurs
Price Index	MVAUS	DE000SLA5PR4	SLA5PR	BG7ZLY0	MVAUS	.MVAUS	23174280
Total Return Net	MVAUSTR	DE000SLA5NR9	SLA5NR	BG7ZLX9	MVAUSTR	.MVAUSTR	23174276
Total Return Gross	MVAUSTRG	DE000SLA5GR3	SLA5GR	BG7ZLW8	MVAUSTRG	.MVAUSTRG	23174004

For further information visit www.marketvector.com

Nothing on this factsheet shall be considered a solicitation to buy or an offer to sell a security, or any other product or service, to any person in any jurisdiction where such offer, solicitation, purchase or sale would be unlawful under the laws of such jurisdiction. Neither MarketVector Indexes GmbH nor any of its licensors makes any warranties or representations, express or implied, to the user with respect to any of the data contained herein. The data is provided for informational purposes only, and the Company shall not be responsible or liable for the accuracy, usefulness or availability of any information transmitted or made available through it. The MarketVectorTM family of indexes (MarketVectorTM, Bluestar®, MVIS®) is protected through various intellectual property rights and unfair competition and misappropriation laws. MVIS® is a registered trademark of Van Eck Associates Corporation that has been licensed to MarketVector Indexes GmbH. MarketVectorTM and MarketVector Indexes GmbH. You require a licence to launch any product whose performance is linked to the value of a particular MarketVectorTM Index and for all use of the MarketVectorTM name or name of the MarketVectorTM lndex in the marketing of the product.