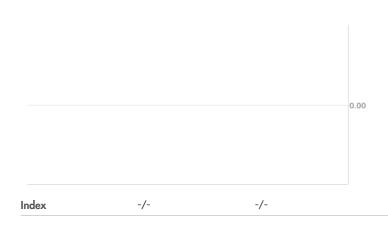


MarketVector[™] US Listed AI and Power Infrastructure Index

The MarketVector™ US Listed AI and Power Index (MVAIPO) is a thematic index tracking the performance of companies contributing to critical electrical grid and artificial intelligence infrastructure through nuclear and other decentralized energy technologies, electric equipment and related engineering and construction services, electrical utilities, data center operations, and AI related computing hardware.

Key Features



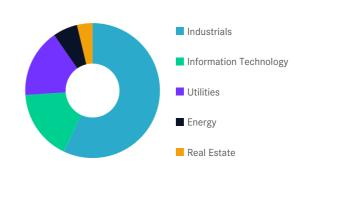
Index Data

INDEX PARAMETERS				FUNDAMENTALS*
Launch Date	10 Jan 2025	Components	51	Price/Earnings Trailin
Туре	Sector	Volatility (250 days)		Price/Book
Currency	USD	Full MCap bn USD	4,418.32	Price/Sales
Base Date	31 Dec 2018	Float MCap bn USD	3,418.01	Price/Cash Flow
Base Value	1,000.00	Correlation* (250 days)	0.00	Dividend Yield
		*		* as of 28 Feb 2025

FUNDAMENTALS*		ANNUALISED PERFORMANCE*		
Price/Earnings Trailing	116.10	1 Month		
Price/Book	4.78	1 Year		
Price/Sales	3.18	3 Years		
Price/Cash Flow	21.16	5 Years		
Dividend Yield	0.67	7 Years		
as of 28 Feb 2025		* Total Return Net Index		

Sector Weightings

Sector	Count	Weight
Industrials	23	57.01%
Information Technology	9	16.93%
Utilities	13	16.42%
Energy	3	5.93%
Real Estate	3	3.72%

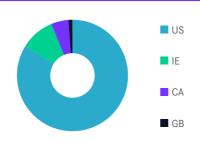


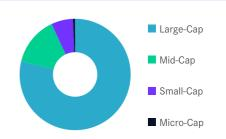


MarketVector[™] US Listed AI and Power Infrastructure Index

Country and Size Weightings

Country	Count	Weight
United States	46	83.80%
Ireland	2	9.96%
Canada	2	5.05%
United Kingdom	1	1.18%





Size	Count	Weight
Large-Cap (> 6 bn)	29	78.86%
Mid-Cap (1.5 bn - 6 bn)	14	14.16%
Small-Cap (0.2 bn - 1.5 bn)	7	6.34%
Micro-Cap (0.0 bn - 0.2 bn)	1	0.64%

Index Components

Top Components by Weight	Country	Weight
GE VERNOVA INC	US	8.96%
QUANTA SERVICES INC	US	8.87%
EATON CORP PLC	IE	7.96%
VERTIV HOLDINGS CO-A	US	5.28%
NVIDIA CORP	US	4.05%
BROADCOM INC	US	3.91%
CAMECO CORP	CA	3.76%
HUBBELL INC	US	3.67%
CONSTELLATION ENERGY	US	2.84%
DOMINION ENERGY INC	US	2.44%
BWX TECHNOLOGIES INC	US	2.42%
MASTEC INC	US	2.18%
Subtotal		56.34%

Best Performing Components	YTD	1 Day	
NET POWER INC	-76.77%	21.18%	
AMERICAN SUPERCONDUCTOR CORP	-23.63%	17.56%	
EOS ENERGY ENTERPRISES INC	-20.58%	16.97%	
CENTRUS ENERGY CORP	-3.39%	16.05%	
FLUENCE ENERGY INC	-72.17%	13.33%	

Worst Performing Components	YTD	1 Day
PORTLAND GENERAL ELECTRIC CO	0.46%	-0.89%
PINNACLE WEST CAPITAL	12.46%	-0.68%
GENERAC HOLDINGS INC	-29.02%	-0.55%
EVERGY INC	11.79%	-0.37%
PUBLIC SERVICE ENTERPRISE GP	-2.36%	-0.20%

Symbols

	Symbol	ISIN	WKN	Sedol	Bloomberg	Reuters	Telekurs
Price Index	MVAIPO	DE000SL0NCP1	SLONCP	BQ95TN3	MVAIPO	.MVAIPO	141167997
Total Return Net	MVAIPOTR	DE000SL0NCQ9	SLONCQ	BQ95V15	MVAIPOTR	.MVAIPOTR	141168015
Total Return Gross	-	-	-	-	-	-	-



MarketVector™ US Listed AI and Power Infrastructure Index

For further information visit www.marketvector.com

Nothing on this factsheet shall be considered a solicitation to buy or an offer to sell a security, or any other product or service, to any person in any jurisdiction where such offer, solicitation, purchase or sale would be unlawful under the laws of such jurisdiction. Neither MarketVector Indexes GmbH nor any of its licensors makes any warranties or representations, express or implied, to the user with respect to any of the data contained herein. The data is provided for informational purposes only, and the Company shall not be responsible or liable for the accuracy, usefulness or availability of any information transmitted or made available through it. The MarketVectorTM family of indexes (MarketVectorTM, Bluestar[®]), MVIS[®]) is protected through various intellectual property rights and unfair competition and misappropriation laws. MVIS[®] is a registered trademark of Van Eck Associates Corporation that has been licensed to MarketVector Indexes GmbH. MarketVectorTM and MarketVector IndexesTM are pending trademarks of Van Eck Associates Corporation. BlueStar[®], BlueStar Indexes[®], BIGI[®] and BIGITech[®] are trademarks of MarketVector Indexes GmbH. You require a licence to launch any product whose performance is linked to the value of a particular MarketVectorTM Index and for all use of the MarketVectorTM name or name of the MarketVectorTM Index in the marketing of the product.