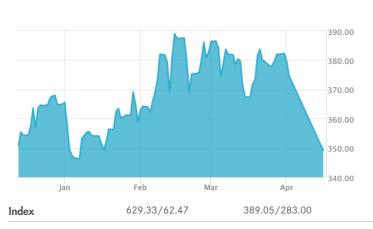


BlueStar® Israel Global Technology Index

The BlueStar® Israel Global Technology Index (BGTH) tracks the performance of the largest and most liquid global Israeli technology companies, irrespective of listing venue. The definition of an Israeli company is based on MVIS's proprietary research-driven framework. This is a modified market cap-weighted index, and only includes companies that generate at least 50% of their revenue from a technology industry, such as information technology, biotechnology, defense and security technology, and clean energy technology.

Key Features



Size and Liquidity Requirements

Full MCap of at least 150 mln USD. Three month average-daily-trading volume of at least 1 mln USD at a review and also at the previous two reviews. At least 250,000 shares traded per month over the last six months at a review and also at the previous two reviews.

Pure-Play

Index includes non-local companies.

Diversification

Company weightings are capped at 7.5%.

Semiannual in June and December.

Index Data

INDEX PARAM	NETERS		
Launch Date	31 Jan 2014	Components	53
Туре	Sector	Volatility (250 days)	20.63
Currency	USD	Full MCap bn USD	163.41
Base Date	31 Dec 2003	Float MCap bn USD	108.19
Base Value	100.00	Correlation* (250 days)	0.61
		* MSCI Daily TP Grass Jerael JISD	

MSCI Daily TR Gross Israel USD

FUNDAMENTALS*	
Price/Earnings Trailing	123.88
Price/Book	3.22
Price/Sales	3.23
Price/Cash Flow	18.49
Dividend Yield	0.43
60444 0004	

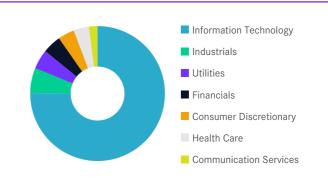
^{*} as of 31 Mar 2024

ANNUALISED PERFORMANCE*				
1 Month	-4.96%			
1 Year	-3.50%			
3 Years	-13.90%			
5 Years	3.17%			
7 Years	6.35%			

^{*} Total Return Net Index

Sector Weightings

Sector	Count	Weight
Information Technology	31	75.14%
Industrials	3	5.99%
Utilities	3	4.69%
Financials	4	4.48%
Consumer Discretionary	4	3.95%
Health Care	4	3.69%
Communication Services	4	2.06%

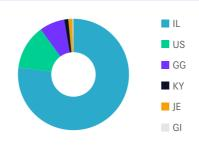


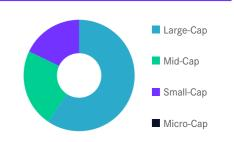


BlueStar® Israel Global Technology Index

Country and Size Weightings

Country	Count	Weight
Israel	40	76.97%
United States	9	13.02%
Guernsey	1	7.31%
Cayman Islands	1	1.21%
Jersey	1	1.21%
Gibraltar	1	0.28%





Size	Count	Weight
Large-Cap (> 6 bn)	9	59.42%
Mid-Cap (1.5 bn - 6 bn)	13	22.67%
Small-Cap (0.2 bn - 1.5 bn)	31	17.90%
Micro-Cap (0.0 bn - 0.2 bn)	0	0.00%

Index Components

Top Components by Weight	Country	Weight
CHECK POINT SOFTWARE TECH L ORD	IL	8.79%
MONDAY.COM LTD	IL	8.38%
CYBERARK SOFTWARE	IL	8.28%
AMDOCS LTD	GG	7.31%
NICE LTD	IL	6.82%
WIX.COM LTD	IL	6.56%
SENTINELONE INC	US	5.06%
ELBIT SYSTEMS LTD	IL	4.30%
NOVA LTD	IL	3.93%
TOWER SEMICONDUCTOR LTD	IL	3.23%
GLOBAL-E ONLINE LTD	IL	2.76%
ORMAT TECHNOLOGIES INC	US	2.64%
Subtotal		68.06%

Best Performing Components	YTD	1 Day	
MONDAY.COM LTD	37.93%	14.78%	
PRIORTECH LTD	42.69%	3.46%	
PAYONEER GLOBAL INC	32.82%	2.82%	
EVOKE PLC	-44.00%	2.59%	
TABOOLA.COM LTD	-26.56%	1.27%	

Worst Performing Components	YTD	1 Day
PAGAYA TECHNOLOGIES LTD - CLASS A	-28.47%	-16.70%
ONE SOFTWARE TECHNOLOGIES (O.S.T.) L	-4.03%	-7.29%
MOBILEYE GLOBAL INC-A	-66.30%	-4.45%
GILAT SATELLITE NETWORKS LTD	-26.19%	-4.04%
FORMULA SYSTEMS (1985) LTD	14.67%	-3.96%

Symbols

	Symbol	ISIN	WKN	Sedol	Bloomberg	Reuters	Telekurs
Price Index	BGTH	DE000A3CLJR0	A3CLJR	BLNPN32	BGTH	.BGTH	57061586
Total Return Net	BGTHNTR	DE000A3CLJS8	A3CLJS	BLNPN43	BGTHNTR	.BGTHNTR	57061587
Total Return Gross	BGTHTR	DE000A3CLJQ2	A3CLJQ	BLNPN21	BGTHTR	.BGTHTR	57061584



BlueStar® Israel Global Technology Index

For further information visit www.marketvector.com

Nothing on this factsheet shall be considered a solicitation to buy or an offer to sell a security, or any other product or service, to any person in any jurisdiction where such offer, solicitation, purchase or sale would be unlawful under the laws of such jurisdiction. Neither MarketVector Indexes GmbH nor any of its licensors makes any warranties or representations, express or implied, to the user with respect to any of the data contained herein. The data is provided for informational purposes only, and the Company shall not be responsible or liable for the accuracy, usefulness or availability of any information transmitted or made available through it. The MarketVectorTM family of indexes (MarketVectorTM, Bluestar[®]), MVIS[®]) is protected through various intellectual property rights and unfair competition and misappropriation laws. MVIS[®] is a registered trademark of Van Eck Associates Corporation that has been licensed to MarketVector Indexes GmbH. MarketVectorTM and MarketVector IndexesTM are pending trademarks of Van Eck Associates Corporation. BlueStar[®], BlueStar Indexes[®], BIGI[®] and BIGITech[®] are trademarks of MarketVector Indexes GmbH. You require a licence to launch any product whose performance is linked to the value of a particular MarketVectorTM Index and for all use of the MarketVectorTM name or name of the MarketVectorTM Index in the marketing of the product.