

BlueStar® Big Data & Al Index

The BlueStar® Big Data & Al Index (BDAI) tracks the performance of companies that are involved in the Big Data and Artificial Intelligence industries.

Key Features



Size and Liquidity Requirements

Full MCap of at least 150 mln USD. Three month average-daily-trading volume of at least 1 mln USD at a review and also at the previous two reviews. At least 250,000 shares traded per month over the last six months at a review and also at the previous two reviews.

Universe

Companies that derive at least 50% revenues from Machine Learning and Artificial Intelligence.

Diversification

Company weights are capped at 15%.

Review

Quarterly.

Index Data

INDEX PARAMETERS				FUNDAMENTA
Launch Date	14 Jul 2023	Components	13	Price/Earning
Туре	Sector	Volatility (250 days)	30.62	Price/Book
Currency	USD	Full MCap bn USD	514.55	Price/Sales
Base Date	30 Jun 2017	Float MCap bn USD	314.30	Price/Cash Flo
Base Value	100.00	Correlation* (250 days)	0.00	Dividend Yield
				*

TALS* gs Trailing -158.28 **1 Month** 15.36 **1 Year** 8.14 **3 Years** 44.63 low ld 0.11 **7 Years** * as of 31 Mar 2024

5 Years

ANNUALISED PERFORMANCE*

-8.48%

60.52%

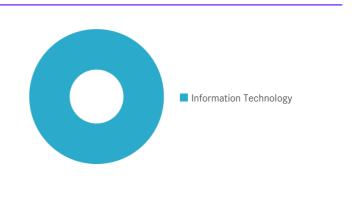
3.73%

14.67%

21.66%

Sector Weightings

Sector	Count	Weight	
Information Technology	13	100.00%	



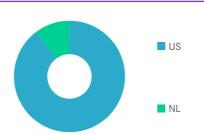
^{*} Total Return Net Index

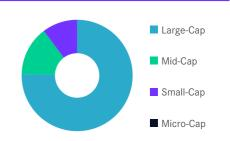


BlueStar® Big Data & Al Index

Country and Size Weightings

Country	Count	Weight
United States	12	89.83%
Netherlands	1	10.17%





Size	Count	Weight
Large-Cap (> 6 bn)	7	75.43%
Mid-Cap (1.5 bn - 6 bn)	2	14.34%
Small-Cap (0.2 bn - 1.5 bn)	4	10.23%
Micro-Cap (0.0 bn - 0.2 bn)	0	0.00%

Index Components

Top Components by Weight	Country	Weight
PALANTIR TECHNOLOGIES INC	US	14.03%
MONGODB INC	US	11.50%
ORACLE CORP	US	10.72%
SNOWFLAKE INC	US	10.71%
ELASTIC NV	NL	10.17%
MICROSTRATEGY INC-CL A	US	9.30%
INFORMATICA INC	US	8.98%
CONFLUENT INC-CLASS A	US	8.20%
TERADATA CORP	US	6.14%
APPIAN CORP	US	3.82%
BIGBEAR.AI HOLDINGS INC	US	3.05%
COUCHBASE INC	US	2.58%
Subtotal		99.21%

Best Performing Components	YTD	1 Day
BIGBEAR.AI HOLDINGS INC	-36.92%	11.57%
INFORMATICA INC	-16.77%	0.51%
ORACLE CORP	27.00%	0.39%
TERADATA CORP	-40.66%	-0.50%
DOMO INC - CLASS B	-29.74%	-0.69%

Worst Performing Components	YTD	1 Day	
MICROSTRATEGY INC-CL A	108.13%	-2.89%	
PALANTIR TECHNOLOGIES INC	71.11%	-2.10%	
ELASTIC NV	-8.81%	-2.09%	
SNOWFLAKE INC	-38.18%	-1.11%	
MONGODB INC	-43.16%	-1.08%	

Symbols

	Symbol	ISIN	WKN	Sedol	Bloomberg	Reuters	Telekurs
Price Index	BDAI	DE000SL0HN42	SL0HN4	BMB11D5	BDAI	.BDAI	128264894
Total Return Net	BDAITR	DE000SL0HN59	SL0HN5	BMB11H9	BDAITR	.BDAITR	128267200
Total Return Gross	-	-	-	-	-	-	-



BlueStar® Big Data & Al Index

For further information visit www.marketvector.com

Nothing on this factsheet shall be considered a solicitation to buy or an offer to sell a security, or any other product or service, to any person in any jurisdiction where such offer, solicitation, purchase or sale would be unlawful under the laws of such jurisdiction. Neither MarketVector Indexes GmbH nor any of its licensors makes any warranties or representations, express or implied, to the user with respect to any of the data contained herein. The data is provided for informational purposes only, and the Company shall not be responsible or liable for the accuracy, usefulness or availability of any information transmitted or made available through it. The MarketVectorTM family of indexes (MarketVectorTM, Bluestar[®]), MVIS[®]) is protected through various intellectual property rights and unfair competition and misappropriation laws. MVIS[®] is a registered trademark of Van Eck Associates Corporation that has been licensed to MarketVector Indexes GmbH. MarketVectorTM and MarketVector IndexesTM are pending trademarks of Van Eck Associates Corporation. BlueStar[®], BlueStar Indexes[®], BIGI[®] and BIGITech[®] are trademarks of MarketVector Indexes GmbH. You require a licence to launch any product whose performance is linked to the value of a particular MarketVectorTM Index and for all use of the MarketVectorTM name or name of the MarketVectorTM Index in the marketing of the product.