

BlueStar® Connective Technologies Index

The BlueStar® Connective Technologies Index (BCNCT) tracks the performance of the largest and most liquid companies listed on US exchanges offering hardware, software, or services to the rollout of 5G, or 6G networks, and other connective technologies. This is a modified market cap-weighted index.

Key Features



Size and Liquidity Requirements

Full MCap of at least 150 mln USD. Three month average-daily-trading volume of at least 1 mln USD at a review and also at the previous two reviews. At least 250,000 shares traded per month over the last six months at a review and also at the previous two reviews.

Universe

Companies have to generate at least 50% of their revenues from business activity, products, or services designed to facilitate the roll-out of or meet 5G, or 6G technology standards, and other connective technologies.

Diversification

Company weightings are capped at 5%.

Review

Semi-annual in March and September.

Index Data

INDEX PARAM	NETERS		
Launch Date	05 Feb 2021	Components	50
Туре	Sector	Volatility (250 days)	18.53
Currency	USD	Full MCap bn USD	7,988.52
Base Date	30 Dec 2016	Float MCap bn USD	6,020.46
Base Value	100.00	Correlation* (250 days)	0.77
		* COD North LICA Took MM	

S&P North USA Tech MN

FUNDAMENTALS*	
Price/Earnings Trailing	48.57
Price/Book	3.96
Price/Sales	2.88
Price/Cash Flow	14.43
Dividend Yield	1.28
10111 0001	

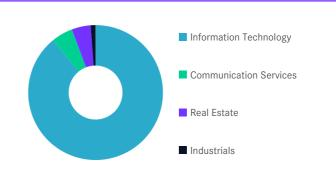
^{*} as of 31 Mar 2024

ANNUALISED PERFO	RMANCE*
1 Month	-3.56%
1 Year	15.44%
3 Years	0.32%
5 Years	7.13%
7 Years	9.60%

^{*} Total Return Net Index

Sector Weightings

Count	Weight
43	89.21%
3	5.05%
3	4.56%
1	1.18%
	43 3 3

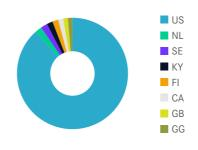


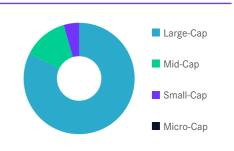


BlueStar® Connective Technologies Index

Country and Size Weightings

0			
Count	Weight		
43	88.46%		
1	2.01%		
1	1.93%		
1	1.74%		
1	1.73%		
1	1.48%		
1	1.34%		
1	1.32%		
	43 1 1 1 1 1 1		





Size	Count	Weight
Large-Cap (> 6 bn)	37	82.38%
Mid-Cap (1.5 bn - 6 bn)	9	13.13%
Small-Cap (0.2 bn - 1.5 bn)	4	4.50%
Micro-Cap (0.0 bn - 0.2 bn)	0	0.00%

Index Components

Top Components by Weight	Country	Weight
APPLE INC	US	6.54%
NVIDIA CORP	US	6.25%
BROADCOM INC	US	5.60%
ORACLE CORP	US	4.75%
QUALCOMM INC	US	3.75%
CISCO SYSTEMS INC	US	3.67%
ADVANCED MICRO DEVICES	US	3.30%
ANALOG DEVICES INC	US	2.91%
ARISTA NETWORKS INC	US	2.72%
NXP SEMICONDUCTOR NV	NL	2.01%
ERICSSON TEL-SP ADR	SE	1.93%
NETAPP INC	US	1.86%
Subtotal		45.30%

Best Performing Components	YTD	1 Day	
COHERENT CORP	53.23%	5.30%	
DIGITALOCEAN HOLDINGS INC	-7.55%	4.14%	
NVIDIA CORP	120.17%	4.08%	
VIAVI SOLUTIONS INC	-25.12%	3.29%	
DELL TECHNOLOGIES INC - C	26.03%	2.94%	

Worst Performing Components	YTD	1 Day	
KYNDRYL HOLDINGS INC	6.40%	-2.34%	
NETSCOUT SYSTEMS INC	-15.31%	-2.00%	
AKAMAI TECHNOLOGIES INC	-15.86%	-1.90%	
INTEL CORP	-60.95%	-1.78%	
CALIX INC	-15.27%	-1.52%	

Symbols

	Symbol	ISIN	WKN	Sedol	Bloomberg	Reuters	Telekurs
Price Index	BCNCT	DE000SL0CRQ0	SLOCRQ	BKPKKZ9	BCNCT	.BCNCT	59842120
Total Return Net	BCNCTNTR	DE000SL0CRR8	SLOCRR	BKPKL01	BCNCTNTR	.BCNCTNTR	59832673
Total Return Gross	BCNCTTR	DE000SLA70J8	SLA70J	BMGR514	BCNCTTR	.BCNCTTR	45929639



BlueStar® Connective Technologies Index

For further information visit www.marketvector.com

Nothing on this factsheet shall be considered a solicitation to buy or an offer to sell a security, or any other product or service, to any person in any jurisdiction where such offer, solicitation, purchase or sale would be unlawful under the laws of such jurisdiction. Neither MarketVector Indexes GmbH nor any of its licensors makes any warranties or representations, express or implied, to the user with respect to any of the data contained herein. The data is provided for informational purposes only, and the Company shall not be responsible or liable for the accuracy, usefulness or availability of any information transmitted or made available through it. The MarketVectorTM family of indexes (MarketVectorTM, Bluestar[®]), MVIS[®]) is protected through various intellectual property rights and unfair competition and misappropriation laws. MVIS[®] is a registered trademark of Van Eck Associates Corporation that has been licensed to MarketVector Indexes GmbH. MarketVectorTM and MarketVector IndexesTM are pending trademarks of Van Eck Associates Corporation. BlueStar[®], BlueStar Indexes[®], BIGI[®] and BIGITech[®] are trademarks of MarketVector Indexes GmbH. You require a licence to launch any product whose performance is linked to the value of a particular MarketVectorTM Index and for all use of the MarketVectorTM name or name of the MarketVectorTM Index in the marketing of the product.